Bullhorn ETZ Configuration

How to set up an ETZ account to integrate with Bullhorn



Bullhorn ETZ Configuration

. .

Points for Consideration
Field Mappings4
Client Import
Limited Company Import (Via Bullhorn ClientCorporation)8
Limited Company Import (via Candidate)10
Candidate Import11
Assignment Import
Assignment Rates Import
Consultant Import
Consultant Split Import
Client Authoriser Import
Client Relationship
Ltd Company via Client Relationship21
1•

Ltd Company via Candidate Relationship	22
Candidate Relationship	23
Assignment Relationship	24
Assignment Rates Relationship	25
Consultant and Consultant Split Relationship	26
Client Authoriser Relationship	27
ETZ Agency Configuration Settings	28

For those who are have not yet installed Bullhorn, this guide and the field mappings is a suggestion as to what they could be within your Bullhorn site.

If you have already installed Bullhorn and have field mappings set, you may need to change some of the fields in order for the integration between Bullhorn and ETZ to be successful.

This document is intended as a guide to follow when setting up a Bullhorn site to configure with ETZ.

If you have any queries regarding your Bullhorn integration please contact your Customer Enablement Manager in the first instance.

It is important to inform your Customer Enablement Manager as soon as possible with answers to the following questions:

- 1. Bullhorn has 2 ways of importing a Supplier (LTD Company / Umbrella Company) into ETZ. It can be done either through the client relationship (vendorClientCorporationId) or the candidate relationship (candidateId). If you choose to import via the client relationship, then you need to speak to Bullhorn to get this facility set up. Which way you will you be importing Supplier information?
- 2. Are you intending on having multiple client authorisers (online timesheet authorisation) on a single placement on Bullhorn? If so you need to speak to Bullhorn and have them enable these fields as Client Pickers.
- 3. Bullhorn does not automatically bring through EVERY field contained in ETZ. Whilst there are mandatory fields that are required you can choose to set up optional extras by using Bullhorn's custom text fields. (eg: VAT Rates, Job Title, to name but a few). Please refer to each example we have listed below and advise as soon as possible if you are choosing to use optional custom text and what they will be.

Field Mappings

					_	
ETZ Field Mappings	5		Bullhorn Field Mappings	Bullhorn		
IMPORT COLUMN MAPPINGS	ETZ description		status	Status	Drop Down	Bullhorn field type
			<u>reportTo</u>	Reporting to	Text	/
Description	Agency Data Mapping	Mapping Source	billingUserID	Billing Contact	Picker:Client	
Candidate Agency Reference	placement.candidateID Bullhor	n field map	statementUserID	Timesheet Authoriser	Picker:Client	
/	·		customText11	Timesheet Authorisor 2	Picker:Client	
Client Agency Reference	placement.billingClientContactID	Agency Custom	dateBegin	Start Date	Date	
Agency Ref	placement.placement/D.key	Ageney Custom	dateEnd	Scheduled End	Date	
, igono, itor	procenteric procenteric biney		salaryUnit	Bill Rate	Drop Down	
Start Date	placement.dateBegin.Date	Agency Custom	employmentType	Employment	Drop Down	
			vendorClientCorporationID	Umbrella Company	Picker:Client Corpo	n
End Date	placement.dateEnd.Date	Agency Custom	employeeType	Employee Type	Drop Down	
Rate Code Id	placement.EtzRateCodelD	Agency Custom	permanentinfoHeader	Permanent Employmer	Section Header	
	\wedge		salary	Salary High	Money	
Rate Code Description		Agency Custom	<u>fee</u>	Placement Fee (%)	Percentage	
Timesheet Start Day No	Bullhorn identifier	Agency Custom	hatFee	Placement Fee (Flat)	Money	
Timesneet Start Day No			daysGuaranteed	Days Guaranteed	Integer	
Pay Rate	placement.payRate	Agency Custom	daysProRated	Days Pro-Rated	Integer	
	\checkmark		billingFrequency	Billing Frequency	Drop Down	
Bill Rate	placement.clientBillRate	Agency Custom	workWeekStart	Work Week Begin	Drop Down	
Billing Unit	placement.salaryUnit	Agency Custom	durationWeeks	Job Duration	Drop Down	
	provincincionaryonic		payRate	Pay Rate	Money	
PO Number		Agency Custom	clientBillRate	Bill Rate	Money	
			customText1	Currency	Text	
Job Title	placement.customText10	Agency Custom	customText10	Job Title	Text	

From the above screenshot you can see how the field mappings in ETZ share a relationship with Bullhorn Field Mappings. The ETZ field mappings relate to 'Assignment', and the Bullhorn field mappings relate to 'Placement'. To find the ETZ field mappings, log on to timesheetz.net and go to 'Data Ex -> Import Column Mappings'. To find the Bullhorn mappings log on to bullhorn.com and go to 'Tools -> Field Mappings'. The above screenshot is just an example - you can change both of these as they are both available to customization.

During your integration we expect you to fill out a spreadsheet that contains the following:

- The Bullhorn field map (eg, placement.customText5)
- The ETZ label (eg: Assignment PO Number)

We would expect this for all entities (Ltd Company, Candidate, Client, Client Authoriser, Assignment, Consultant, Consultant Commission Split) and once we are provided with this, we can assign these to your ETZ account. Once this is done, please provide us with a placement ID number for us to import (this would usually be test data).

Legacy Integration

If you are an existing ETZ customer looking to integrate with Bullhorn then there is an additional piece of work to do.

If you have any data inside your ETZ account that is also in your Bullhorn account then you have to add the Bullhorn ID to the Agency Ref field. When ETZ syncs from Bullhorn, it looks for an entity that has the same Agency Reference as the Bullhorn ID. If it does not find this, it will create a brand new entity inside your ETZ account.

Inside Bullhorn, you need to download something called a 'Placement Export'. This will give you a spread sheet that contains all the ID's you need for Assignments, Clients, Candidates, Ltd Companies, Client Authorisers and Consultants.

These IDs need to become the 'Agency Ref' field in ETZ.

Assignment

Id	0
Agency Ref No	
Export Ref No	
Job Title	
Client	
Parent Company	None Set

None Get	

Ltd Company

Туре	Supplier
Agency Ref	
PL Code	

Candidate

Unique ID

Olique ID	
Agency Ref	
Payroll No	

Consultant

Agency Ref No	
Export Ref No	

Client Authoriser

Agency Ref No	
Export Ref No	

If you do not do this you will end up with:

- Candidates, Consultants and Client authorisers with 2 accounts. This will be 2 different sets of log on details.
- Duplicate Ltd Companies and Clients.
- Duplicate assignments, meaning duplicate timesheets for candidates.

You do not have to do this if you are only planning on importing brand new data.

Client Import

- 1. A Client's data is captured from 'placement.clientContactID' (a field set in the placement), this is known inside bullhorn as a Client Picker.
- 2. A Client is mapped to a key 'placement.billingClientContactID.key'. This means that the client picker can find all the information relevant to this client through this key.
- 3. Fields in red are mandatory, fields in amber aren't mandatory but have default values, and fields in green are non-mandatory.
- 4. All of these fields are TEXT fields, except from 'VAT Type' which is a Boolean / Decimal, and 'Billing Cycle' which is a integer.
- 5. Once these fields have been set up on Bullhorn, log on to ETZ and go to 'Data Ex -> Import Column Mappings'. Select Client from the drop down list and then enter the relevant column mappings. Example: Name = 'clientContact.customText4'.
- 6. Please note that these mappings aren't set in stone, some can be customised to suit your needs. Field maps can only be taken from Client Contact or Client Corporation.

Bullhorn Object	Bullhorn Database Label	Etz Field Mapping	Etz Object	Etz Description	Format	Additional Info
billingClientContactID	Billing User ID	placement.billingClientContactID.key	AgencyRef	Agency Reference	Text	This is the key where the data is captured from. Non customisable
name	Company Name	clientCorporation.name	Name	Name	Text	The client must have a name.
email	Primary Email	clientContact.email	AccountsEmail	Accounts Email	Text	The client must have an email address. This is the email address that invoices are sent to.
taxID	Tax Rate	clientContact.taxID	VatTypeld	Vat Type	Bool / Decimal	Default is 20%.
billingFrequency	Billing Frequency	clientCorporation.billingFrequency	BillingCycleId	Billing Cycle	Int	Default is every timesheet.
customText5	Delivery Mode	clientContact.customText5	DeliveryModeld	Delivery Mode	Text	Default is email with

						attachment.
address1	Work Address	clientContact.address.address1	Addr1	Address 1	Text	
address2	2 nd Address	clientContact.address.address2	Addr2	Address 2	Text	
city	Work City	clientContact.address.city	Addr3	Address 3	Text	
state	Work State	clientContact.address.state	Addr4	Address 4	Text	
countryID	Country ID	clientContact.address.country.name	Addr5	Address 5	Text	
zip	Work Zip	clientContact.address.zip	Addr6	Address 6	Text	
fax	Fax	clientContact.fax	AccountsFax	Accounts Fax	Text	
				Number		
customText5	Payment Terms	clientContact.customText6	PaymentTerms	Payment Terms	Text	
customText8	Factor Reference	clientContact.customText8	FactorRef	FactorRef	Text	
customText9	Client Discount	clientContact.customText9	ClientDiscount	ClientDiscount	Text	
customText10	Parent Client Reference	clientContact.customText0	ParentClientRef	ParentClientRef	Text	
customText7	Agency Ref Export	clientContact.customText7	AgencyRefExport	Agency Ref Export	Text	
customText4	Contact Name	clientContact.customText4	Contact	Contact	Text	
customText11	VAT Reg No	clientContact.customText11	VatRegNo	Vat Reg No	Text	

Limited Company Import (Via Bullhorn ClientCorporation)

- 1. There are 2 ways to import a Limited Company, through the Candidate or through the Client. The first way I will explain is via the Client.
- 2. The limited company is mapped to a key 'placement.vendorClientCorporationID'.
- 3. Fields in red are mandatory, fields in amber aren't mandatory but have default values, and fields in green are non-mandatory.
- 4. All of these fields are TEXT fields, except from 'VAT Type' which is a Boolean / Decimal and 'Is Self Billing?' which is a Boolean.
- 5. Once these fields have been set up on Bullhorn, log on to ETZ and go to 'Data Ex -> Import Column Mappings'. Select Limited Company from the drop down list and then enter the relevant column mappings. Example: Address 1 = 'clientCorporation.address.address1'.
- 6. Please note that these mappings aren't set in stone, some can be customised to suit your needs.

Bullhorn Object	Bullhorn Database Label	Etz Field Mapping	Etz Object	Etz Description	Format	Additional Info
vendorClientCorporationId		placement.vendorClientCorporationId	AgencyRef	Agency Reference Export	Text	This is the key where the data is

						captured
						from. Non
						customisable
name	Company Name	clientCorporation.name	Name	Company Name	Text	The Itd
						company must
				E 11 A 11	-	have a name.
customText20	Accounts Email	clientCorporation.customText20	AccountsEmail	Email Address	Text	The Itd
						company must
						have an email address. This
						is the email
						address where
						remittances
						are sent to.
taxRate	Tax %	clientCorporation.taxRate	VAT Rate	VAT Rate	Bool / Decimal	Default set to
						No VAT
						Applicable.
customText18	Delivery Mode	clientCorporation.customText18	DeliveryModeld	Remittance	Text	Default is
				Delivery Mode		email with
						attachment.
customText9	Is Self Billing?	clientCorporation.customText9	IsSelfBilling	Self Bill?	Bool	Default is set
						to false.
address1	Address 1	clientCorporation.address.address1	Addr1	Address 1	Text	
address2	Address 2	clientCorporation.address.address2	Addr2	Address 2	Text	
city	Work City	clientCorporation.address.city	Addr3	Address 3	Text	
state	Work State	clientCorporation.address.state	Addr4	Address 4	Text	
countryID	Country ID	clientCorporation.address.country.name	Addr5	Address 5	Text	
zip	Work Zip	clientCorporation.address.zip	Addr6	Address 6	Text	
customText19	Accounts Fax	clientCorporation.customText19	AccountsFax	Fax Number	Text	
customText13	Bank Reference Number	clientCorporation.customText13	BankRefNo	Bank Ref No	Text	
customText14	IBAN	clientCorporation.customText14	IbanNo	IBAN	Text	
customText15	BIC	clientCorporation.customText15	BicCode	BIC	Text	
customText6	Agency Ref Export	clientCorporation.customText6	AgencyRefExport	Agency Ref Export	Text	
customText16	Company Number	clientCorporation.customText16	CompanyNo	Company No	Text	
customText17	Vat Registration Number	clientCorporation.customText17	VatRegNo	VAT Reg No	Text	

customText10	Bank Account Name	clientCorporation.customText10	BankAcName	Bank Account Name	Text	
customText11	Sort Code	clientCorporation.customText11	BankAcSortCode	Bank Sort Code	Text	
customText12	Bank Account Number	clientCorporation.customText12	BankAcNo	Bank Account No	Text	
billingContact	Billing Contact	clientCorporation.billingContact	Contact	Contact	Text	

Limited Company Import (via Candidate)

- 1. The other way to import a Limited Company is via the Candidate. If you choose to import a Limited Company this way then it is important to remember that the name **MUST** be customText11.
- 2. The Limited Company is mapped to a key 'placement.candidateID.key'.
- 3. Fields in red are mandatory, fields in amber aren't mandatory but have default values, and fields in green are non-mandatory.
- 4. All of these fields are TEXT fields, except from 'VAT Type' which is a Boolean / Decimal and 'Is Self Billing?' which is a Boolean.
- 5. Once these fields have been set up on Bullhorn, log on to ETZ and go to 'Data Ex > Import Column Mappings'. Select Limited Company from the drop down list and then enter the relevant column mappings. Example: Name = 'candidate.customText11'.
- 6. Please note that these mappings aren't set in stone, some can be customised to suit your needs.

Bullhorn Object	Bullhorn Database Label	Etz Field Mapping	Etz Object	Etz Description	Format	Additional
						Info
candidateID		placement.candidateID.key	AgencyRef	Purchase Ledger	Text	This is the key
				Account		where the
						data is
						captured
						from. Non
						customisable
customText11	Name	candidate.customText11	Name	Company Name	Text	The Itd
						company must
						have a name.
customText17	Account Email	candidate.customText17	AccountsEmail	Email Address	Text	The Itd
						company must
						have an email
						address. This
						is the email
						address where

						remittances
taxID		candidate.taxID	VatTurald	VAT Rate	Bool / Decimal	are sent to. Default set to
	VAT Туре		VatTypeId	VATRALE	BOOL/ Decimal	No VAT
						Applicable.
customText19	Delivery Mode	candidate.customText19	DeliveryModeld	Remittance	Text	Default is
		candidate.custonnext19	Deliverywodeld	Delivery Mode	TEXT	email with
						attachment.
customText6	Is Self Billing?	candidate.customText6	IsSelfBilling	Self Bill?	Bool	Default is set
					2001	to false.
customText10	Address 1	candidate.customText10	Addr1	Address 1	Text	
customText12	Address 2	candidate.customText12	Addr2	Address 2	Text	
customText13	Address 3	candidate.customText13	Addr3	Address 3	Text	
customText14	Address 4	candidate.customText14	Addr4	Address 4	Text	
customText15	Address 5	candidate.customText15	Addr5	Address 5	Text	
customText16	Address 6	candidate.customText16	Addr6	Address 6	Text	
customText18	Account Fax	candidate.customText18	AccountsFax	Fax Number	Text	
customText1	Bank Reference Number	candidate.customText1	BankRefNo	Bank Ref No	Text	
customText4	IBAN	candidate.customText4	IbanNo	IBAN	Text	
customText7	BIC	candidate.customText7	BicCode	BIC	Text	
customText20	Company Number	candidate.customText20	CompanyNo	Company No	Text	
customText5	VAT Registration	candidate.customText5	VatRegNo	VAT Reg No	Text	
	Number					
customText2	Bank Account Name	candidate.customText2	BankAcName	Bank Account	Text	
				Name		
customText3	Sort Code	candidate.customText3	BankAcSortCode	Bank Sort Code	Text	
customText9	Bank Account Number	candidate.customText9	BankAcNo	Bank Account No	Text	
customText8	Agency Ref Export	candidate.customText8	AgencyRefExport	Agency Ref Export	Text	

Candidate Import

- 1. A Candidate's data is mapped to a key 'placement.candidateID.key'.
- 2. Fields in red are mandatory and fields in green are non-mandatory.

- 3. All of these fields are TEXT fields, except from date of birth which is a DATE field.
- 4. Once these fields have been set up on Bullhorn, log on to ETZ and go to 'Data Ex -> Import Column Mappings'. Select Candidate from the drop down list and then enter the relevant column mappings. Example: First Name = 'candidate.firstName'.

Bullhorn Object	Bullhorn Database Label	Etz Field Mapping	Etz Object	Etz Description	Format	Additional Info
candidateID		placement.candidateID.key	AgencyRef	Agency Reference	Text	This is the key where the data is captured from. Non customisable
firstName	First Name	candidate.firstName	FirstName	First Name	Text	The candidate must have a first name.
lastName	Last Name	candidate.lastName	LastName	Last Name	Text	The candidate must have a last name.
email	Primary Email	candidate.email	Email	Email	Text	The candidate must have an email address. This is the email address where they will be sent log in details and timesheet reminders.
mobile	Mobile Phone	candidate.mobile	MobileNo	Mobile Number	Text	If you would like your candidates to receive SMS messages, this field must be completed.
dateOfBirth	Birthday	candidate.dateOfBirth	DateOfBirth	Date of Birth	Text	

vendorClientCorporationId OR candidateID	Umbrella Company	placement.vendorClientCorporationId OR placement.candidateID	PreferredLtdCom panyRef	Preferred Supplier Ref	Text	If the candidate is working for a Itd company (they aren't PAYE) then please put the Itd company ref in this field.
---	------------------	---	----------------------------	---------------------------	------	--

Assignment Import

- 1. An Assignment's data is mapped to a key 'placement.placementId.key'.
- 2. Fields in red are mandatory, fields in amber aren't mandatory but have default values, and fields in green are non-mandatory.
- 3. All of these fields are TEXT Fields, except from Is Detailed Timesheet, Is Monthly Timesheet and Is Contractor which is a BOOL field. End Date and Start Date are DATE fields and Timesheet Start Day and Expense Type are both INT fields.
- 4. Once all these fields have been set up on Bullhorn, log on to ETZ and go to 'Data Ex -> Import Column Mappings'. Select Assignment from the drop down list and then enter the relevant column mappings. Example: Job Title = 'placement.customText10'.
- 5. Please note that these mappings aren't set in stone, some can be customised to suit your needs.

Bullhorn Object	Bullhorn Database Label	Etz Field Mapping	Etz Object	Etz Description	Format	Additional Info
n la comonti d		alocoment alocomential leav	AgeneyDef	Agonou Dof	Text	Non
placementId		placement.placementId.key	AgencyRef	Agency Ref	Text	
						customisable
candidateID	Candidate Picker	placement.candidateID	CandidateAgency	Candidate Agency	Text	Non
			Ref	Reference		customisable
billingUserID	Billing User ID	placement.billingClientContactID	ClientAgencyRef	Client Agency	Text	Non
				Reference		customisable
dateEnd	Scheduled End	placement.dateEnd.Date	EndDate	End Date	Date	
dateBegin	Start Date	placement.dateBegin.Date	StartDate	Start Date	Date	
customText25	Is Detailed Timesheet?	placement.customText25	IsDetailedTimesh	Is Detailed	Bool	The default
			eet	Timesheet		value for this
						is false.

customText20	Is Contractor	placement.customText20	IsContractor	Is Contractor	Bool	The default value for this is false.
customText27	Is Monthly Timesheet?	placement.customText27	IsMonthlyTimesh eet	ls Monthly Timesheet	Bool	The default value for this is false.
dateBegin	Start Date	placement.dateBegin.Date	TimesheetStartDa te	Timesheet Start Date	Date	The default value for this is the same as the start date of the placement.
customText3	Timesheet Start Day	placement.customText3	TimesheetStartDa yNo	Timesheet Start Day No	Int	0= Monday 1= Tuesday 2= Wednesday 3= Thursday 4= Friday 5= Saturday 6= Sunday The default value for this is Monday.
customText19	Expense Type	placement.customText19	ExpenseType	Expense Type	Int	0= None 1= Paid direct via client 2= Single line on timesheet 3= Detailed expense single item rate code* 4= Detailed expense multi item rate code*

						*only available if detailed expenses is enabled. The default value is None.
salaryUnit	Bill Units	placement.salaryUnit	BillingUnit	Billing Unit	Bool	The default value is Hourly. The other possible value is Daily.
customText1	Currency	placement.customText1	PayCurrency	Pay Currency	Text	The default currency is set in Agency details.
customText1	Currency	placement.customText1	BillCurrency	Bill Currency	Text	The default currency is set in Agency details.
customText17	Purchase Order Number	placement.customText17	PoNumber	PO Number	Text	
customText10	Job Title	placement.customText10	JobTitle	Job Title	Text	
customText23	Reference 1	placement.customText23	Ref1	Reference 1	Text	
customText24	Reference 2	placement.customText24	Ref2	Reference 2	Text	
userID		placementCommission.userID	ConsultantAgency Ref	Consultant Agency Ref	Bool	
statementClientContactID	Timesheet Authoriser Email 1	placement.statementClientContactID	ClientAuthoriserE mail1	Client Authoriser Email 1	Text	
customText13	Timesheet Authoriser Email 2	placement.correlatedCustomText2	ClientAuthoriserE mail2	Client Authoriser Email 2	Text	
customText14	Timesheet Authoriser Email 3	placement.correlatedCustomText3	ClientAuthoriserE mail3	Client Authoriser Email 3	Text	
customText15	Timesheet Authoriser Email 4	Placement.correlatedCustomText4	ClientAuthoriserE mail4	Client Authoriser Email 4	Text	

customText16	Timesheet Authoriser Email 5	placement.correlatedCustomText5	ClientAuthoriserE mail5	Client Authoriser Email 5	Text	
customText28	Billing Notes	placement.customText28	BillingNotes	Billing Notes	Text	
correlatedCustomText2	Timesheet Authoriser	placement.statementClientContactID	ClientAuthoriserA gencyRef1	Client Authoriser Agency Ref 1	Text	If you want to assign client authorisers to the placement, then you would do so here. You can assign up to 5.
correlatedCustomText3	Timesheet Authoriser 2	placement.correlatedCustomText2	ClientAuthoriserA gencyRef2	Client Authoriser Agency Ref 2	Text	
correlatedCustomText4	Timesheet Authoriser 3	placement.correlatedCustomText3	ClientAuthoriserA gencyRef3	Client Authoriser Agency Ref 3	Text	
correlatedCustomText5	Timesheet Authoriser 4	placement.correlatedCustomText4	ClientAuthoriserA gencyRef4	Client Authoriser Agency Ref 4	Text	
correlatedCustomText6	Timesheet Authoriser 5	placement.correlatedCustomText5	ClientAuthoriserA gencyRef5	Client Authoriser Agency Ref 5	Text	
customText21	Branch	placement.customText21	BranchName	Branch Name	Text	
customText22	Sector	placement.customText22	SectorName	Sector Name	Text	
customText18	Accounting Interface	placement.customText18	AccountingInterfa ce	Accounting Interface	Text	
customText26		placement.customText26	AgencyRefExport	Agency Ref Export	Text	

Assignment Rates Import

1. Assignment Rates are mapped to a key 'placement.placementId.key'.

2. All fields are mandatory.

3. You can only import Standard and Overtime rates.

4. All of these fields are TEXT fields, except from payRate and clientBillRate which are DECIMAL fields.

- 5. In ETZ, go to 'Reference Data -> Rate Code Entry'. You must set up the rate codes inside ETZ first, as these don't get imported from Bullhorn, they just get matched to the placement.
- 6. The index of the rate code must be set up correctly, this is done in Rate Code Entry. **Standard = 11, Overtime = 12**.
- 7. Once all of these fields have been set up for Bullhorn, log on to ETZ and go to 'Data Ex -> Import Column Mappings'. Select Assignment Rates from the drop down list and then enter the relevant column mappings. Example: Rate Code Id = 'placement.EtzRateCodeID'.

Bullhorn Object	Bullhorn Database Label	Etz Field Mapping	Etz Object	Etz Description	Format	Additional
						Info
placementId		placement.placementID	AssignmentAgenc	Assignment Agency	Text	This maps the
			yRef	Ref		rate to a
						placement.
EtzRateCodeID		placement.EtzRateCodeID	RateCodeId	Rate Code Id	Text	
payRate	Pay Rate	placement.payRate	PayRate	Pay Rate	Decimal	
clientBillRate	Bill Rate	placement.clientBillRate	BillRate	Bill Rate	Decimal	

Consultant Import

- 1. Consultants are mapped to a key 'placementCommission.userID.key'.
- 2. Fields in red are mandatory and fields in green are non-mandatory.
- 3. All of these fields are TEXT fields.
- 4. Log on to ETZ and go to 'Data Ex -> Import Column Mappings'. Select Consultant from the drop down list and then enter the relevant column mappings. Example: First Name = 'corporateUser.firstName'.
- 5. Please note that consultants login details are not emailed out automatically upon creation in ETZ (like a candidates would). You would have to log on to ETZ and manually send their log in details.

Bullhorn Object	Bullhorn Database Label	Etz Field Mapping	Etz Object	Etz Description	Format	Additional Info
userID		placementCommission.userID.key	AgencyRef	Agency Ref	Text	This is the key where data is captured from.
firstName	First Name	corporateUser.firstName	FirstName	First Name	Text	
lastName	Last Name	corporateUser.lastName	LastName	Last Name	Text	

mobile	corporateUser.mobile	MobileNo	Mobile Number	Text	
email	corporateUser.email	Email	E Mail	Text	

Consultant Split Import

- 1. Consultant Splits are mapped to a key 'placementCommission.userID'.
- 2. Fields in red are mandatory.
- 3. All of these fields are TEXT fields, except from commissionPercentage which is a DECIMAL.
- 4. Log on to ETZ and go to 'Data Ex -> Import Column Mappings'. Select Consultant Commission Split from the drop down list and then enter the relevant column mappings. Example: Split = 'placementCommission.commissionPercentage'.

Bullhorn Object	Bullhorn Database Label	Etz Field Mapping	Etz Object	Etz Description	Format	Additional Info
userID		placementCommission.userID	ConsultantRef	Consultant Ref	Text	This is the key where data is captured from.
placementID		placementCommission.placementID	AssignmentAgenc yRef	Assignment Agency Ref	Text	This will attach this consultant to the assignment.
commissionPercentage	Commission Percentage	placementComission.commissionPercentage	Split	Split	Decimal (4)	This is the percentage of split that the consultant has.

Client Authoriser Import

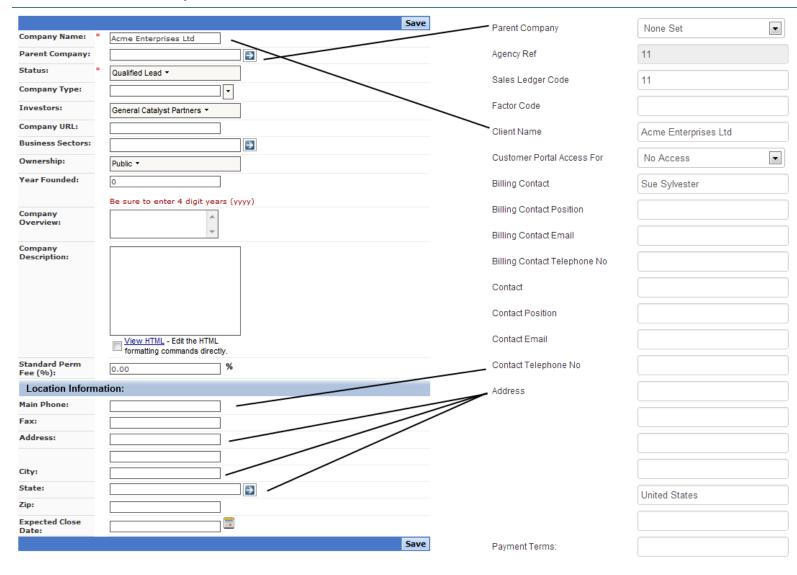
- 1. Client Authorisers are mapped to a key 'clientContact.clientContactID'.
- 2. Fields in red are mandatory and fields in amber aren't mandatory but have default values.

- 3. All of these fields are TEXT fields.
- 4. Once all of these fields have been set up on Bullhorn, log on to ETZ and go to 'Data Ex -> Import Column Mappings'. Select Client Authoriser from the drop down list and then enter the relevant column mappings. Example: First Name = 'clientContact.firstName'.
- 5. You can import up to 5 authorisers on a placement, you have to speak to Bullhorn to get these enabled as client picker fields first.

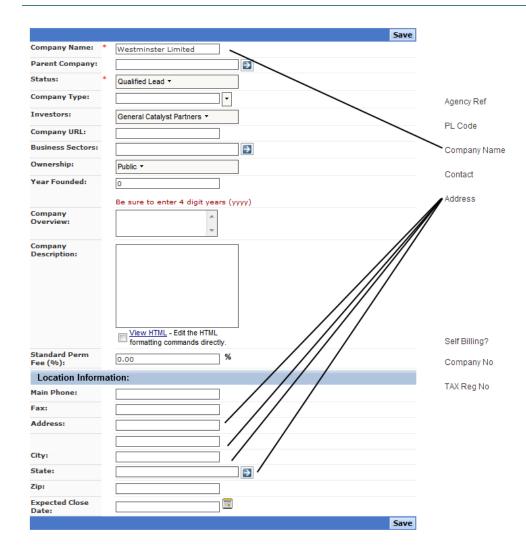
Bullhorn Object	Bullhorn Database Label	Etz Field Mapping	Etz Object	Etz Description	Format	Additional Info
clientContactID		clientContact.clientContactID	AgencyRef	AgencyRef	Text	This is the key where data is captured from.
billingClientContactID	Billing Contact	placement.billingClientContactID	ClientAgencyRef	Client Agency Ref	Text	This is the reference which maps the authoriser to a client.
Email	Primary Email	clientContact.email	Email	E Mail	Text	This email address will be where authoriser will receive log in credentials.
firstName	First Name	clientContact.firstName	FirstName	First Name	Text	
lastName	Last Name	clientContact.lastName	LastName	Last Name	Text	
mobile	Mobile Phone	clientContact.mobile	MobileNo	Mobile Number	Text	Only mandatory if you would like the authoriser to receive SMS messages from ETZ.

Below there are sets of 2 screenshots – one from Bullhorn and one from ETZ. This is to give you an example of how the 2 entities relate to each other.

Client Relationship

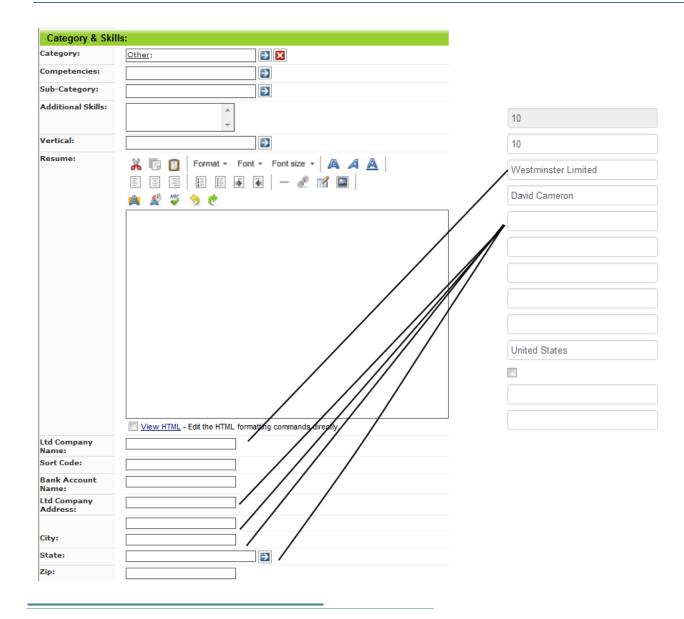


Ltd Company via Client Relationship

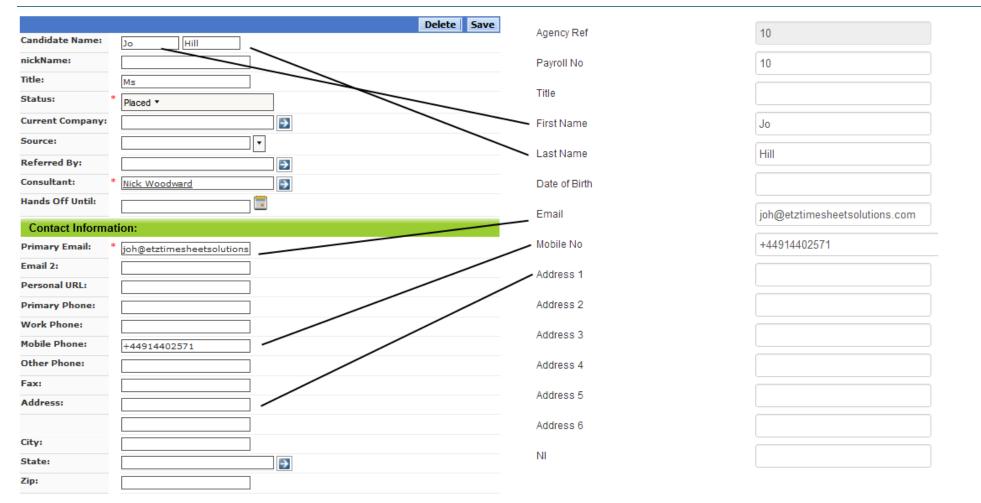


10		
10		
Westminst	er Limited	d
David Cam	eron	
United Sta	tes	

Ltd Company via Candidate Relationship



Candidate Relationship



Assignment Relationship

		Agency Ref No	24	
Date Added:	11/16/12 10:45 AM	Export Ref No	24	
Search:	#24 Accountant Owner: Nick Woodward	, Job Title	Accountant	
Company:	Acme Enterprises Ltd (Qualified Lead)		Accountant	
Contact:	Show Address Sue Sylvester	Client	Acme Enterprises Ltd [11] (Sue Sylvester) -	
	Directions	Purchase Order	Select Purchase Order	
Candidate:	Jo Hill Consultant: Nick Woodward	- Candidate		
	Status: Placed			
	Address:	Display to Candidate	Pay Details	
		 Payment to 	Fidelity Group [12] (Nicola Murphy)	Contractor?
	General Candidate Comments:	 Start Date 	01 November 2012	
	Edit			
Umbrella Company:	Fidelity Group	 End Date 	31 January 2013	Terminate Assignment
Status:	Approved	AWR Status	Pre Awr	< **
Billing Contact:				offe
Timesheet Authoriser:		Assignment Length	0.00	Estimated length in Days or Hours e.g 10.5
Timesheet Authorisor 2:	David Cameron	Timesheet Details		
Start Date:	11/1/12	-> Start Date	01 November 2012	Clear Timesheets The date that timesheets will be generated by the system
Scheduled End:	1/31/13	- Otali Date		
Bill Rate:	Per Day	-> Start Day	Monday	The start day for each and every timesheet generated by the system
Employment: Employee Type:	Contract W2			
Permanent Em		-> Time Template	Weekly	
Billing Frequency:		-> Detailed?	Allow the candidate to enter detailed units of their	vorking hours.
Work Week	Sunday			
Begin:		-> Expenses?	None	
Pay Rate: Bill Rate:	\$250.00	-> Site Address	Acme Enterprises Ltd	
Currency:	GBP			
Job Title:	Accountant			
		Special Terms		
				1

Assignment Rates Relationship

Permanent Emplyment Info: Pay Rate: Salary High: 0.00 \$ USD \$ USD Days Goo \$ USD Placement Fee 0.00 \$ USD \$ USD Pay Rate: 0 Billing Frequency: Monthy • York Week 1 • Bill Rate: 300.00 \$ USD \$ USD \$ USD \$ USD <th></th>	
Salary High: 0.00 \$ USD Placement Fee 0.00 \$ USD Placement Fee 0.00 \$ USD Pays Guaranted: 0 Image: Comparison of the set	
Salary High: 0.00 \$ USD Placement Fee 0.00 \$ USD Placement Fee (%): Placement Fee (0.00 \$ USD Placement Fee (0.00 \$ USD Placement Fee (0.00 \$ USD Days Guaranteed: 0 0 Billing Frequency: Monthly • Work Week 1 • Bill Rate: 250.00 \$ USD Bill Rate: 250.0	
Placement Fee 0.00 % Placement Fee 0.00 \$ USD Placement Fee 0.00 \$ USD Pays Guaranteed: 0 Rate Rule Days Guaranteed: 0 Candidate Entered Units as Standard Rate Billing Frequency: Monthly • Non Candidate Entered Units as Standard Rate Pay Rate: 250.00 300.00 \$ USD Bill Rate: 300.00 Add New Rate Set Mon Tue Wed Thu Fri Sat Sun Hol Ø Ø Ø Ø Ø Ø Ø Ø Ø Ø Rate Rule Rate Code	
(Flat): Developing Days Guaranteed: 0 Days Pro-Rated: 0 Billing Frequency: Monthly • Work Week 1 • Begin: 1 • Job Duration: Indefinite • Pay Rate: 250.00 \$ USD \$ USD Bill Rate: 300.00 \$ USD \$ USD Bill Rate: \$ USD \$ Ocomments: \$ USD What is this? \$ USD \$ Rate Rule \$ Rate Code Rate Rule \$ Rate Code	
Days Pro-Rated: 0 Billing Frequency: Monthly • Work Week 1 • Begin: Indefinite • Pay Rate: 250.00 300.00 \$ usp Bill Rate: 300.00 \$ usp Bill Rate: GBP I + Hourly I and the wate Set Currency: * GBP Job Title: Accountant Comments: What is this? What is this? I and the wate Set Rate Rule Rate Code	
Billing Frequency: Monthly • Work Week Begin: Job Duration: Indefinite • Pay Rate: 250.00 \$ usp Bill Rate: 300.00 \$ usp	Rate Add Rate
Billing Frequency: Monthly • Work Week Begin: Job Duration: Indefinite • Pay Rate: 250.00 \$ USD Bill Rate: 300.00 \$ USD Accountant Comments: What is this? Image: State Code Rate Rule Rate Code	
Begin: Image: Ima	- 230.00
Pay Rate: 250.00 \$ USD Bill Rate: 300.00 \$ USD Bill Rate: 300.00 \$ USD Currency: * GBP Add New Rate Set Job Title: Accountant Comments: What is this? What is this? Atte Code	
Bill Rate: 300.00 \$ USD GBP Add New Rate Set	
Currency: * GBP Job Title: Accountant	
Comments: What is this? Add New Rate Set Mon Tue Wed Thu Fri Sat Sun Hol Image: Comments: What is this? Rate Rule Rate Code	
Accountant Mon Tue Wed Thu Fri Sat Sun Hol Comments: What is this? Rate Rule Rate Code	
Comments: what is this? Rate Rule Rate Code	
Comments: what is this?	
	Rate <u>Add Rate</u>
Email	300.00
Notification: Distribution List:	
Schedule Next Action: No Cancel Save Non Candidate Entered Bill Allowances Add New Allowance	
Costing Notes what is this?	

Consultant and Consultant Split Relationship

	Cancel Save			
Calculations:				
Bill Rate:	\$300.00 Per Day Mark-up: \$50.00 (20.00 %)			
Pay Rate:	\$250.00			
Hourly Pay Rate:	\$31.25			
+ Hourly Burden:	\$4.38 (W2)	a i i i		
+ Hourly Workers' Comp Cost:	\$0.00	Consultants		
+ Hourly Referral Amt:	\$0.00	Consultant	Woodward, Nick	
+ Additional Hourly Cost:	\$0.00	Supporting Consultant	Select Consultant	•
Standard Hourly Cost:	\$35.62	Account Director	Select Consultant	
Hourly Gross Margin:	\$1.88 (5.00%)	Commission Split		
Internal Commissions:	Recipient Role Split Nick Woodward Image: Consultant * 50.00 % Nick Woodward Image: Consultant * 0 % Image: Consultant * 0 % Image: Consultant * 0 % Image: Consultant * 0 %	Consultant Woodward, Nick Woodward, Nick	Branch Select Select	Split% Add New Consultant 50.00 % Remove Consultant 50.00 % Remove Consultant
External	Recipient Comments Split			
Commissions:	Image: Constraint of the list, set their share percentage to 0.			
	Cancel Save			

Client Authoriser Relationship

		User Name	sues14		
		Agency Ref No	11		
	Delete Save	Export Ref No	11		
Contact Name:	To move this contact to a new company <u>click here</u>	First Name	Sue		
Owner: *		Last Name	Sylvester		
Current Company: * Title:	Acme Enterprises Ltd	Email	nickw@etztimesheetsolutions.com		
Primary Email: *	nickw@etztimesheetsolution	. Mobile No		e.g. +447973123456	
Primary Phone:		Login Allowed	✓		
Source: Referred by:		Roles:	Client Client Admin ATE	E Client 🔲 CTE Client	
Status:	New Lead *		Select Client		 Add client
Hands Off Until:					
			Client		
			Acme Enterprises Ltd (Sue Sylvester) -	Remove	
			List Authorising Assignments		

ETZ Settings

We have recently added the ability for users to edit their own employment types and placement statuses. Below there are 2 screenshots representing these fields in Bullhorn and where they can be edited in ETZ. If you are trying to pull through a placement that does not include a matching Employment Type and Status then it won't work.

You'll find the below screen under 'Data Ex – Bullhorn Synchronisation' on the tab 'Employment Types / Status'.

Bullhorn Import	Subscription	Employment Types / Status	
Bullhorn Employm	ent Types: Contra	ct,Temp	
			Update Employment Type(s)
Bullhorn Perm Em	ployment Types: C	ontingency,Retained	
			Update Perm Employment Type
Bullhorn Status: Aj	pproved		
			Update Status
Bullhorn Perm Sta	tus: Approved		
			Update Perm Status

Below is a screenshot of the placement list, highlighted is the status / types.

•	Placement # ▼	Date Added	Status	Job #	Owner	Client Company	Candidate	Employment
•	<u>28</u>	1/28/13	Approved	<u>28</u>	Nick Woodward	<u>Howard Enterprises Pty</u> <u>Ltd</u>	Shane Warne	<u>Contract</u>
•	<u>27</u>	1/24/13	<u>Approved</u>	<u>27</u>	Nick Woodward	Walt Enterprises	Charlie Brown	<u>Contract</u>
•	<u>26</u>	1/24/13	<u>Submitted</u>	<u>26</u>	Nick Woodward	Walt Enterprises	Charlie Brown	NA
►	<u>25</u>	11/27/12	<u>Approved</u>	<u>25</u>	Nick Woodward	Walt Enterprises	Amber Armstrong	<u>Contract</u>
•	<u>24</u>	11/16/12	<u>Approved</u>	<u>24</u>	Nick Woodward	Acme Enterprises Ltd	<u>Jo Hill</u>	<u>Contract</u>
•	<u>23</u>	11/13/12	<u>Submitted</u>	<u>23</u>	Nick Woodward	IPA	Steve Almond	<u>Contract</u>
•	<u>22</u>	11/12/12	<u>Submitted</u>	<u>22</u>	Nick Woodward	Acme Enterprises Ltd	Tony Smith	<u>Contract</u>
•	<u>21</u>	10/2/12	<u>Approved</u>	<u>21</u>	Nick Woodward	Acme Enterprises Ltd	<u>Laura McGonigal</u>	<u>Contract</u>
•	<u>20</u>	9/23/12	<u>Approved</u>	<u>20</u>	Nick Woodward	Fidelity Group	Ben Fuller	<u>Contract</u>
•	<u>19</u>	8/23/12	Approved	<u>19</u>	Nick Woodward	Westminster Limited	Steve Almond	<u>Contract</u>
Þ	<u>18</u>	6/7/12	<u>Submitted</u>	<u>18</u>	Nick Woodward	Acme Enterprises Ltd	Danny Cater	<u>Contract</u>